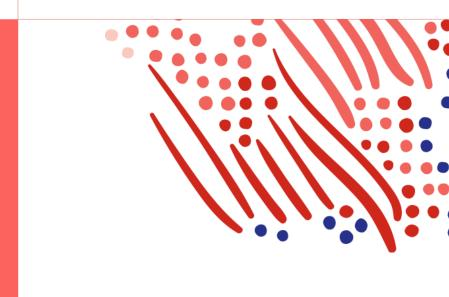


Welcome

to ADP Workforce Now Enrollee Self Service Training





Sample Registration E-mail

Welcome, Advantage Enrollee

This is one of two emails that you'll need in order to complete your registration with Workforce Now and access ADP services.

After you enter your Personal Registration Code (provided in a separate email), select the AssociateID option and enter the AssociateID provided below.

Your AssociateID: 9R0Z7JIVS

Instructions:

- 1. Go to https://workforcenow.adp.com
- 2. On the Login page, click the link to create a new account.
- 3. Follow the instructions on the site.
- 4. After you register successfully, log in at https://workforcenow.adp.com and complete your Prehire tasks.

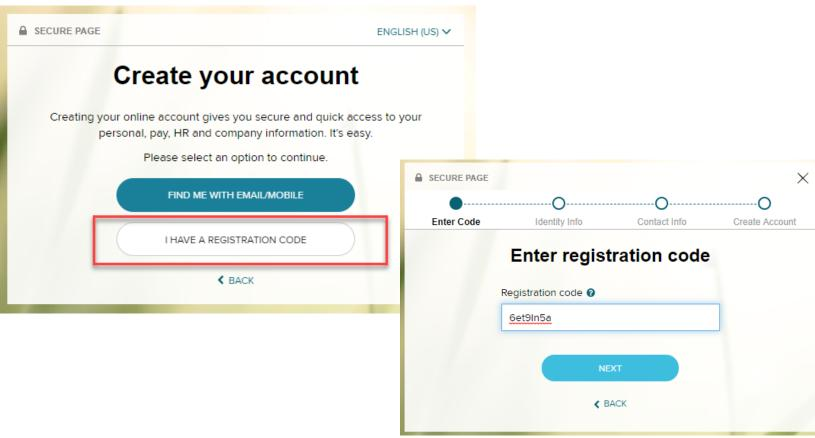
Have questions or need help? Contact your organization's administrator.

This email has been sent from an automated system. DO NOT REPLY.

*All images and videos in this training presentation were taken of generic test records in a test system

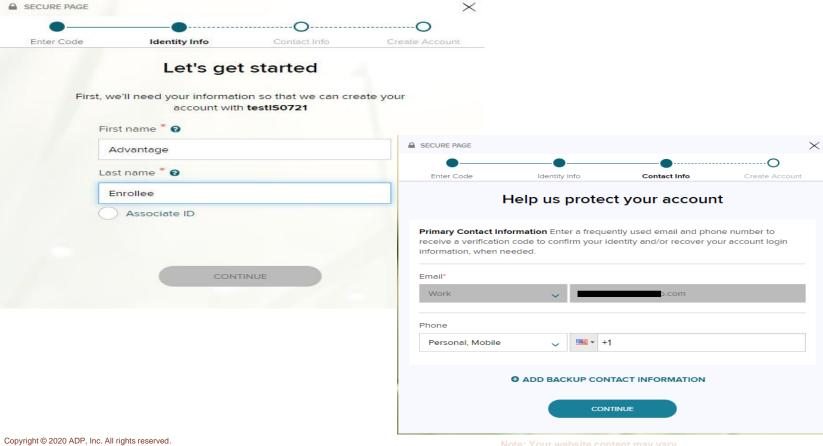






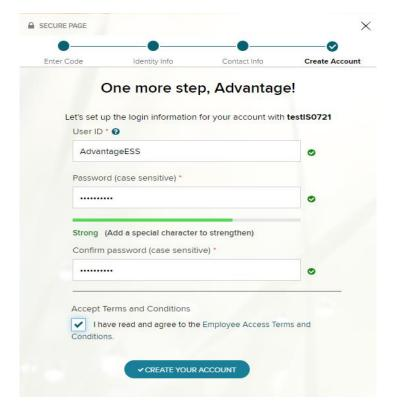


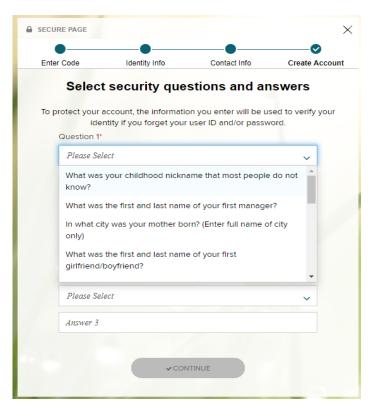




















Account created! Please sign in.

User ID: AdvantageEnrollee 省

Now sign into access and manage your accounts.

ADP Workforce Now



Advantage Enrollee

Thank you for setting up your account with ADP. We look forward to providing you with the best service.

Your User ID: AdvantageEnrollee

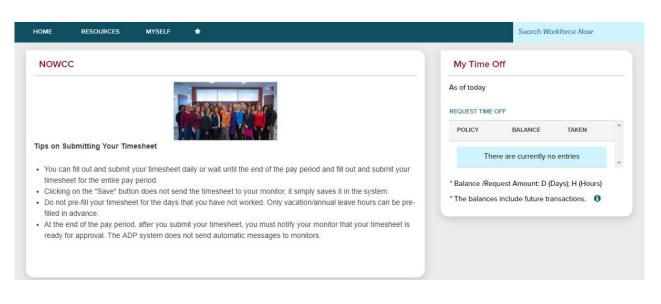
To access an ADP service, click on a link below:

ADP Workforce Now: https://Workforcenow.adp.com/public/index.htm







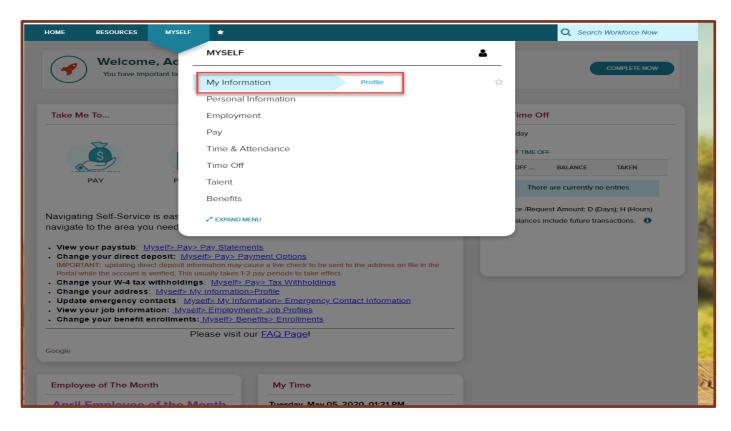




- Personal Information
- Employment Information
- Time and Attendance
- Mobile



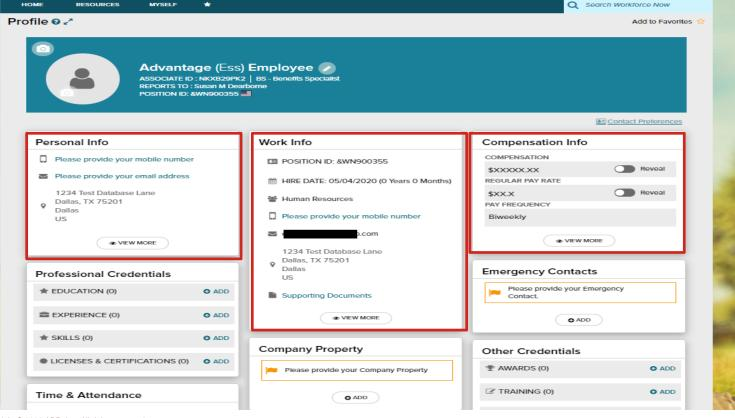
Accessing My Information: Profile







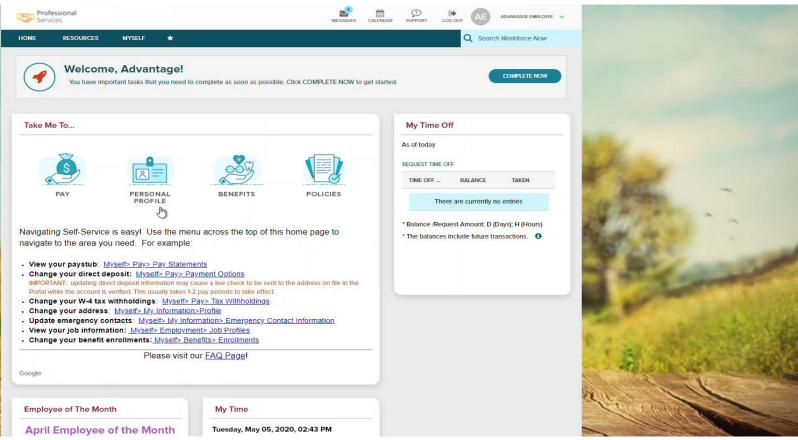
Accessing My Information: Profile







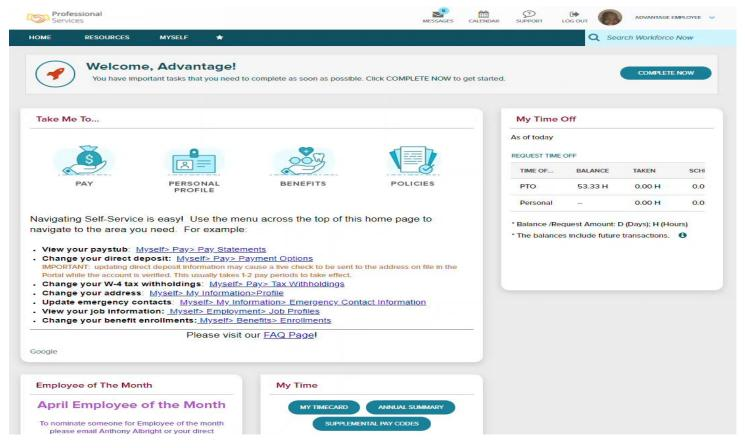
Accessing My Information: Profile- Changing Your Name







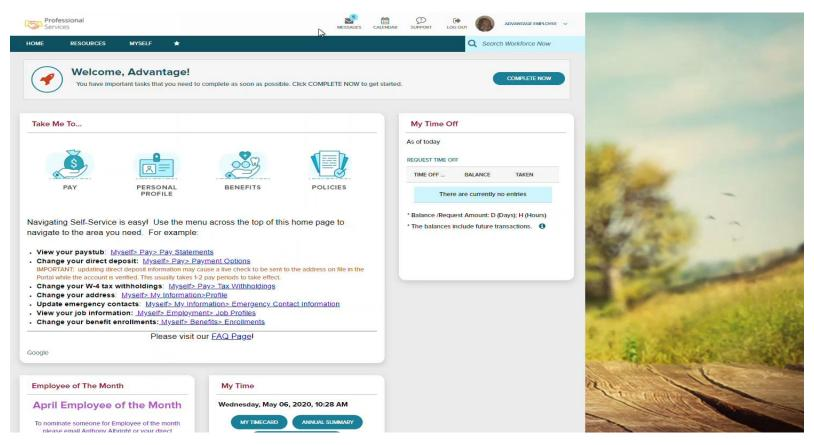
Accessing My Information: Profile - Uploading Picture







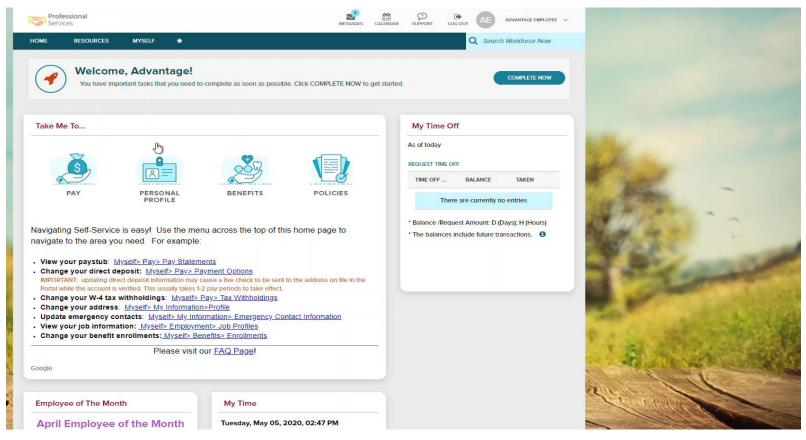
Accessing My Information: Profile - Updating Emergency Contact







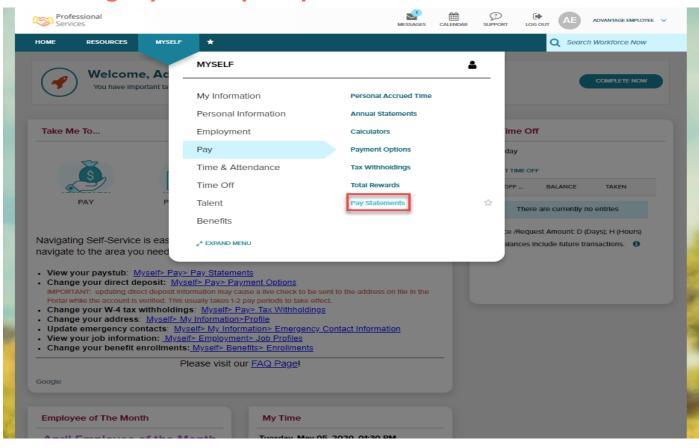
Accessing My Information: Profile- Changing Address







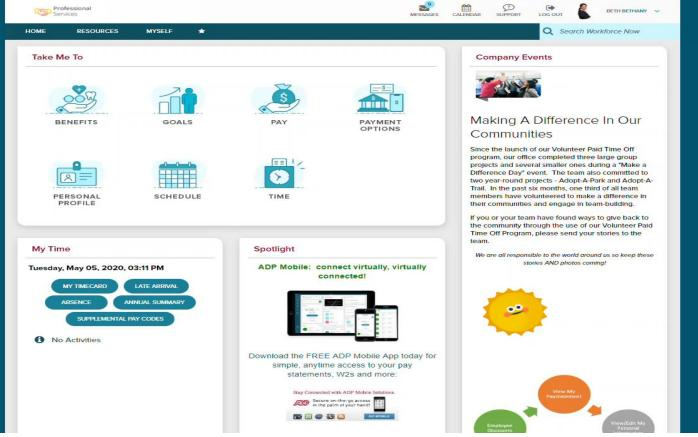
Accessing Myself: Pay - Pay Statements







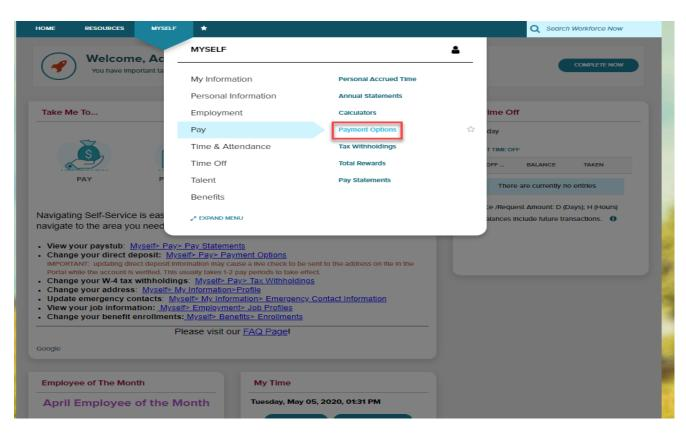
Accessing Myself: Pay - Pay Statements







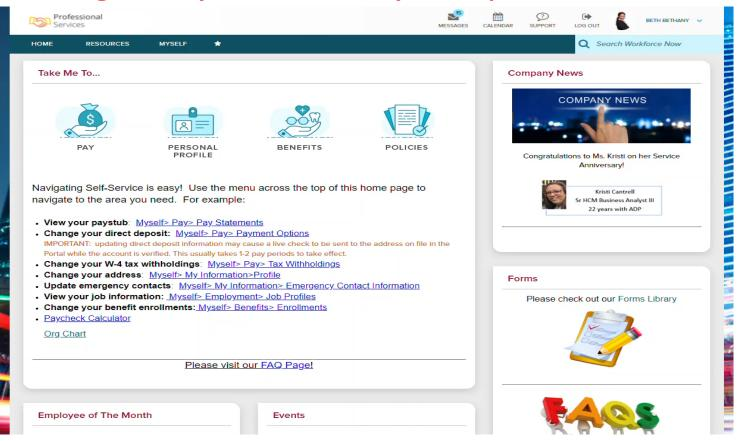
Accessing Pay Your Information: Payment Options







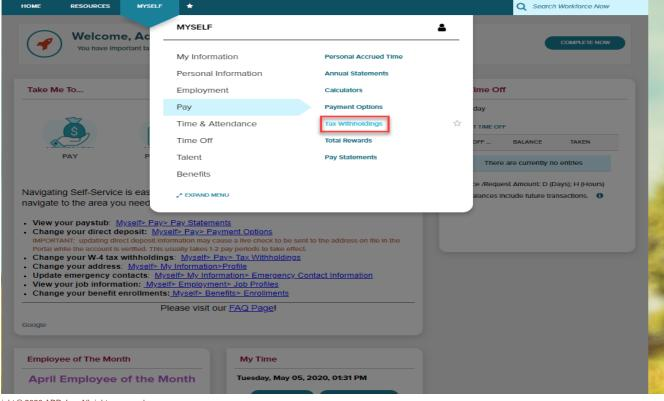
Accessing Your Pay Information: Payment Options







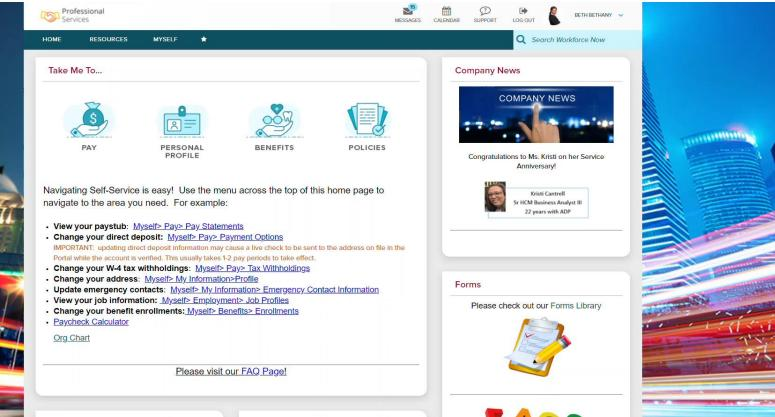
Accessing Your Pay Information: Tax Withholdings







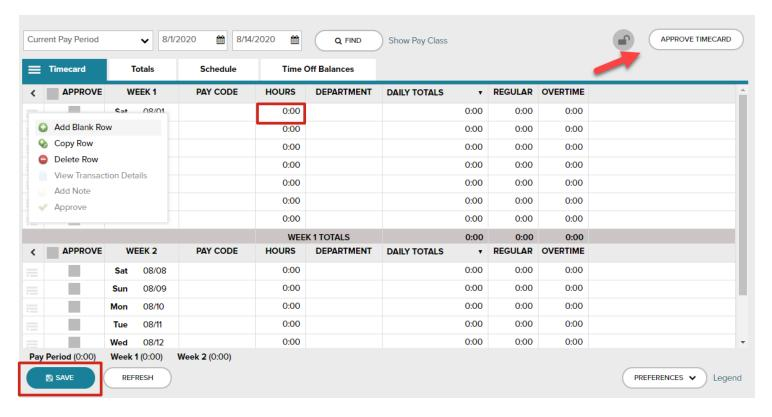
Accessing Your Pay Information: Tax Withholdings







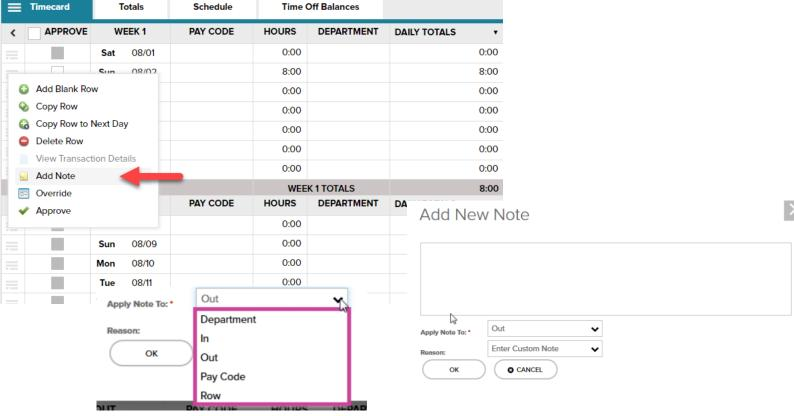
Your Time and Attendance Tasks: Viewing Your Time Card







Entering Notes On Your Timecard







ADP Mobile

ADP Mobile is available for employees/manager s to view the same information that is on the ADP Workforce Now Portal. To download the application, visit the app store on your phone!



Connected virtually. Virtually anywhere.

Carnoré Timo: 10:30:10

Wisely Pay by ADP

\$1.038.54

\$1,586,55

The ADP Mobile App

ADP Mobile Solutions app can help you stay connected to the tools and information you need to get paid and understand your pay in an increasingly mobile world.

With the ADP Mobile Solutions app, you can:

- . View pay statements and Forms W-2
- Manage direct deposit and tax withholding
- . Compare pay data from multiple pay periods
- Update contact information, emergency contacts, skills, education and more
- Setup notifications to receive pay updates and important company communications
- View time off balances and submit/approve requests
- View time off balances and submit/approve requ
- Clock in/out and submit time sheets
- · View benefit plan information
- Change 401(k) contribution rate and view account performance
- Transfer funds to/from your pay card or deposit funds using mobile deposit functionality

For managers:

- Uncover workforce trends in areas such as turnover and
- overtime rates to help management improve decision making

 Approve time cards, time off, team calendars and manage your
- team from your phone
- And more!

Note Feature assolution, may vary transit or your register. Touch CE available for Anticed and ICCS, for ED with applicable devices.

ACM, the ADP loads and Associate Designing for People are trademark of PADP, LCC, Again, the Apple loags and Phone are trademark of Again to the CE and other countries. App Store is a service of Again to the CE and the countries. Cooper Pay and the countries of cooper Pay and the countries. Cooper Pay and the countries of cooper Pay and the CE and CE AGAIN COUNTRIES AND ASSOCIATE ACM Application of the CE and CE AGAIN COUNTRIES AND ASSOCIATE ACM ASSOCI



· Download the app at:





- Register: Create an account by selecting "New? Get Started" on the welcome screen of the ADP Mobile app. Follow instructions to register as a new user.
- Login: During the first use of the mobile app, you will use your user name. For
 future access, select the option to use a password, fingerprint or face ID login.

Minimum system requirements: The latest version of ADP Mobile Solutions is available through the Apple App Store and Google Play. Compatible with iPhone, iPad, Apple watch and iPod touch.

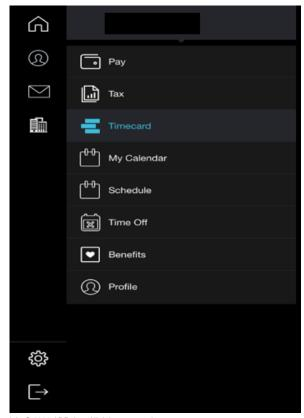
For more information, visit adp.com/gomobile

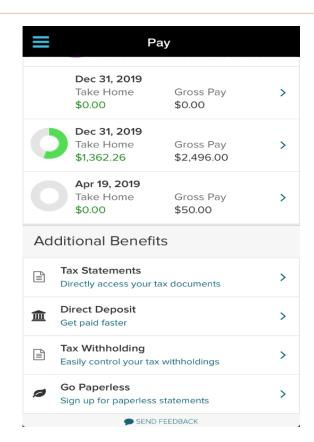




11

ADP Mobile - Dashboard



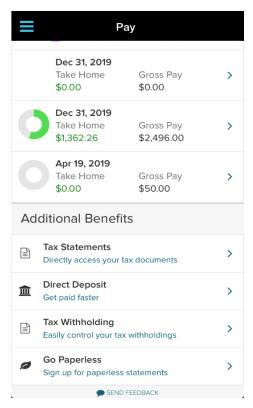


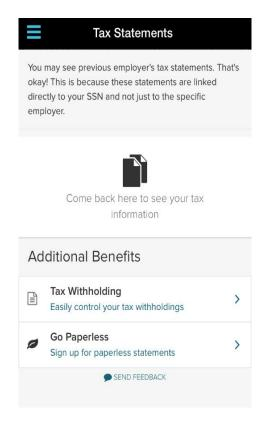




ADP Mobile – Pay, Tax and Benefits Screens

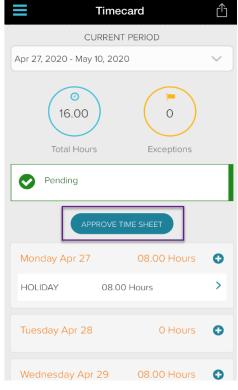


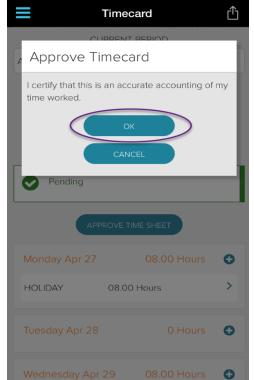


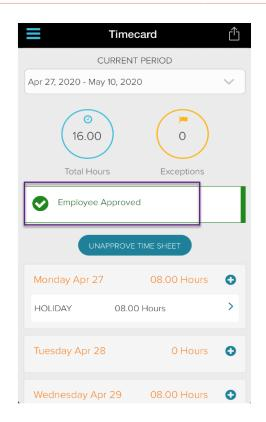
















Next Steps



- Enrollees will receive registration instructions on Monday, September 21.
 - The email will come from <u>SecurityServices_NoReply@adp.com</u>
 - The email will contain a registration code. Follow the instructions to access ADP and create a username and password.
 - Note that if you do not log in within 15 days of receiving registration information, your account will automatically become inactive.
- Review your personal information and make any necessary updates:
 - Name
 - Address
 - Contact Information
 - Emergency Contacts
 - Tax Elections
 - Direct Deposit Setup



Key Dates to Remember





Date	ADP Implementation
9/12/20 - 9/20/20	Blackout Period: You will not have access to either ADP or Paycom
9/21/20	You will receive an email with registration information for ADP
9/21/20	You will be able to start completing your timesheet in ADP
9/28/20	Completion and Approval of 1st timesheet in ADP is due
10/8/20	Receive your 1st paycheck through ADP









Thank You!

